# JACKSON, A

# MY VOICE, MY SCHOOL Parent/Guardian Survey 2014 Report

### **HOW TO READ THIS REPORT**

# Scale Color Codes (e.g. dark green ="Completely") I have opportunities to participate in making decisions that affect the whole school Survey Item Survey Item Scale Color Codes (e.g. dark green ="Completely") Each unit approx 5% 45 34 11 6 3 %

### **MEASURE SCORES**

- Scores are calculated by aggregating the response items in that measure, giving more weight to those reponse items that are harder to agree with.
- Because schools are compared to other schools in the district, performance may be labeled "weak" despite having a majority of positive responses to individual items.

# 80-100 VERY STRONG 60-79 STRONG 40-59 NEUTRAL 20-39 WEAK 0-19 VERY WEAK

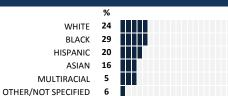
SCORE SCALE

# **RESPONSE RATE**

# My School's Response Rate 70%

- Results not reported for schools with a response rate less than 30%.
- Results not reported for subgroups of less than 10; however, subgroup responses are included in school's aggregate ("All") results.
- Response rate estimated by dividing the school's April 2014 enrollment by total number of children parents report having at the school.

# SURVEYED PARENT RACE



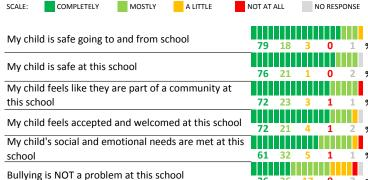
## SCHOOL RECOMMENDATION

My School's Average Score

9.5

# **SCHOOL SAFETY**

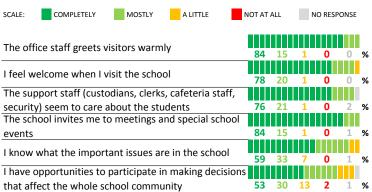
How much do you agree with the following statements about your child's school?



# SCHOOL COMMUNITY

My School's Score	79	STRONG

How much do you agree with the following statements about your child's school?





SCALE: EXCELLENT

My School's Score 80 VERY STRONG
----------------------------------

DON'T KNOW/DNA NO RESPONSE

How would you rate the quality of the following facilities at your school?

SATISFACTORY

	_						
Your child's classroom		69	26	0	3	3	%
Computer lab(s)		68	21	1	7	3	%
Library		74	21	0	2	2	%
Gym		72	24	0	2	2	%
Food services/nutritious meals		30	45	7	15	4	%
Overall cleanliness of the school		<b>76</b>	19	0	1	3	%

# PARENT-TEACHER PARTNERSHIP

My School's Score	46	NEUTRAL
-------------------	----	---------

-								
How much do you agree with the following statements about your child's								
teacher?								
SCALE: COMPLETELY MOSTLY A LITTLE	NOT AT	ALL	ı	O RESP	ONSE			
The standard of the standard o								
The teacher(s) respects me	84	13	3	0	1	%		
The teacher(s) does his or her best to help my child								
learn	76	22	2	0	1	%		
The teacher(s) always has my child's best interest in								
mind	73	24	1	0	2	%		
I am comfortable sharing my concerns with this								
teacher(s)	75	21	2	0	2	%		
My child can learn a lot from this teacher(s)	76	20	2	0	1	%		
My child will be more successful as an adult because								
of this teacher(s)	67	26	6	0	1	%		
The teacher(s) let me know what they are working					П			
on in class	61	27	9	1	1	%		
The teacher(s) contacts me personally to discuss my						ı		
child (strengths, weaknesses)	51	28	13	8	0	%		
The teacher(s) provides suggestions for how to								

# **ADDITIONAL ITEMS**

How much do you agree with the following statements?

SCALE:	COMPLETELY	MOSTLY	A LITTLE	NOT A	ΓALL	NC	RESPON:	SE
•	py with my child	l's summer le	arning					
opportu	unities.			29	37	21	7 5	%
I feel lik	e grading practi	ces in this sch	nool are fair					
	e Braam B practi	000 00 00.		54	39	4	1 3	%
The chil	dren at this sch	ool respect th	e school staff					
				65	30	2	0 2	%
School ID	610060	Netwo	rk - Network 6					



support my child in school